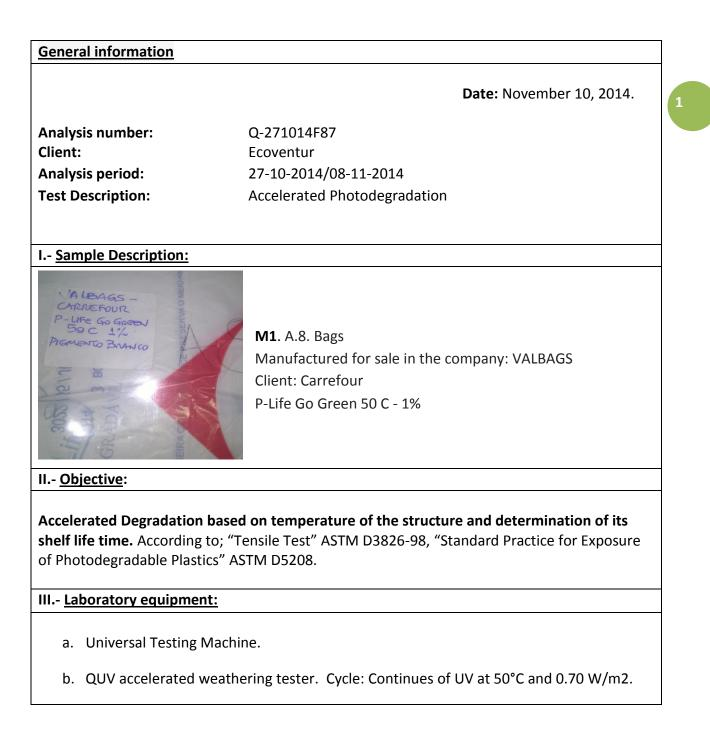


P-Life America Latina P-Life<sup>TM</sup> Biodegradable Plastic Technology

## **ANALYSIS REPORT**





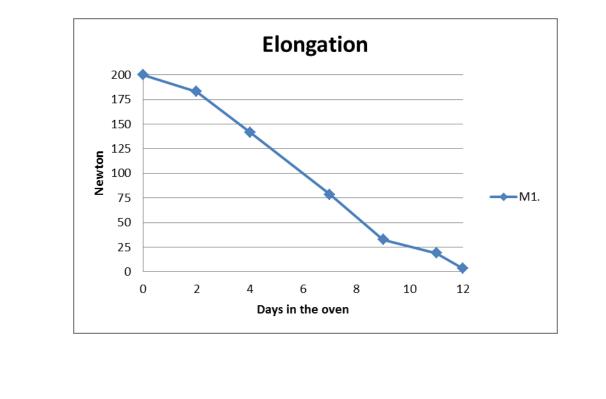
# $\begin{array}{l} P-Life\ America\ Latina\\ P-Life^{^{TM}}\ Biodegradable\ Plastic\ Technology \end{array}$

IV.- <u>Results:</u>

### **MECHANICAL PROPERTIES**

For this study we decided to analyze the results of the elongation percent.

|                  | Elongation (%) |
|------------------|----------------|
| Days in the oven | M1             |
| 0                | 200.67         |
| 2                | 182.93         |
| 4                | 141.78         |
| 7                | 78.63          |
| 9                | 32.79          |
| 11               | 18.82          |
| 12               | 3.33           |



Guadalajara, Jalisco, México

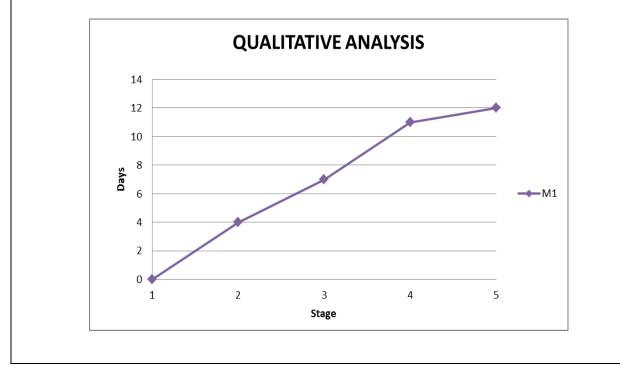
info@plifela.com



## P-Life America Latina P-Life<sup>TM</sup> Biodegradable Plastic Technology

### **QUALITATIVE ANALYSIS**

|   |                            | Sample |
|---|----------------------------|--------|
|   |                            | M1     |
|   | Stage                      | Days   |
|   | The sample enters the      | 0      |
| 1 | QUV to study.              |        |
|   | Maintains Physical         | 4      |
| 2 | Properties.                |        |
|   | The structure changes his  |        |
|   | initial properties (color, | 7      |
| 3 | hardness)                  |        |
|   | The product is broken      | 11     |
| 4 | easily.                    |        |
|   | The degradation process    | 12     |
| 5 | has finished.              |        |



Guadalajara, Jalisco, México

info@plifela.com



## P-Life America Latina P-Life<sup>TM</sup> Biodegradable Plastic Technology

#### V.- Conclusions:

After exposing Sample M1 to the accelerated aging process, the change in mechanical and physical properties were also clearly observed.

It is considered that the period of useful life ends by losing more than 50% of the initial elongation percent that took place after 7 days of exposure. Therefore, it is determined that a shelf life of Sample M1 is considered to be 18 months (1 years with 6 months) under 30°C warehouse environment.

Based on ASTM D5510-94 is considered that the sample has reached its accelerated degradation, when it support less than 5% of elongation that happened after 12 days of study therefore we concluded that this sample has a **degradation time of 30 months (2 years with 6 months).** 

Please be advised that 1 day of study shall be converted into 2.5 months under 30°C environment. The conversion rate is calculated based on Arrhenius Activation Energy.

Please be also advised that the determination of shelf life time as 50% retained property is based on our long term experiences we have been conducting a degradation test for a number of customers throughout the worldwide region.

Ing. Martha Castillo Cruz



 $\begin{array}{l} P\text{-Life America Latina}\\ P\text{-Life}^{^{T\!M}} & Biodegradable \ Plastic \ Technology \end{array}$ 

ANNEX IMAGE



Illustration 1. Sample M1 in the universal machine before the study began.



Illustration 2. Sample M1 after 7 days of study.

5



P-Life America Latina P-Life<sup>™</sup> Biodegradable Plastic Technology



Illustration 3. Sample M1 after 11 days of study.



Illustration 4. Sample M1 after 12 days of study.